NORTHERN YORK COUNTY REGIONAL POLICE DEPARTMENT

2020 ANNUAL REPORT



CONEWAGO TOWNSHIP	LORRETA WILHIDE
DOVER BOROUGH	ANDREW KROFT
DOVER TOWNSHIP	MICHAEL CASHMAN
FRANKLIN TOWNSHIP	MARK WENRICH
HEIDELBERG TOWNSHIP	MATTHEW BOLLINGER
JACKSON TOWNSHIP	DAVID BROWN
MANCHESTER TOWNSHIP	RODNEY BRANDSTEDTER
MANHEIM TOWNSHIP	LARRY MILLER
NORTH CODORUS TOWNSHIP	DENNIS LUCKENBAUGH
NORTH YORK BOROUGH	NANCY BRUNK
PARADISE TOWNSHIP	CLARK CRAUMER

DAVID L. LASH CHIEF OF POLICE

In Memory of Commissioner Matt Muir and Corporal Philip Blazosky

TABLE OF CONTENTS

Introduction	2
Staffing	
Municipal Units of Service	4
Organizational Chart	6
Personnel	7
Field Services Division	
Patrol Section	
Calls for Service	9
Activity – Department	9
Individual Municipality Overview	12
Serious Crime	35
Less Serious Crime	36
Service Calls	37
Vehicle Accidents	37
Criminal Investigation Section	
Responsibilities	38
Investigative Activity	38
Community Policing and School Resource Officers	
Community Programs	40
National Night Out	40
Explorers Post #1445	41
School Resource Officer Activity	44
Support Services Division	
Records Section	45
Court Disposition Report	45
Court Liaison Officer	45
Pennsylvania Right to Know Law	46
Training	47
Fleet Report	49
Social Media	52
Conclusion	53

TABLE OF CONTENTS (CONTINUED)

Directory of Tables and Charts

Table I	Municipal Units of Service	4
Table II	Overtime	5
Table III	Part I Crimes	35
Table IV	Municipal Crime Rate	35
Table V	Part II Crimes	36
Table VI	Municipal Calls for Service	37
Table VII	Calls for Police Service	53


TO: CHAIRPERSON AND MEMBERS OF THE NORTHERN YORK COUNTY REGIONAL POLICE BOARD OF COMMISSIONERS

- FROM: CHIEF DAVID L. LASH
- SUBJECT: ANNUAL REPORT 2020

INTRODUCTION

As it was for all the world, 2020 was an interesting journey for the Northern York County Regional Police Department. We began patrolling three new municipalities on January 1, 2020 and as a result, a lot of fresh, new faces joined the Department. COVID-19 became a reality and affected our daily routine. Numerous officers and staff were afflicted, but all have fully recovered. Through all the challenges, the men and women of the Northern York County Regional Police Department faithfully fulfilled the duties of their position.

The year was filled with anti-police rhetoric and political theater. When the cry of "Defund the Police" was echoing through our nation, your support to our Officers, staff, and our communities was unwavering. The Commission recognized the efforts of their police officers by giving each officer a commemorative knife. On behalf of the entire Department, I want to thank you for your continued support and leadership.



Unfortunately, our agency lost two good men in 2020 - retired Corporal Philip Blazosky and Commissioner Matt Muir. Both men were tireless advocates of the Department and left their mark on our lives and our hearts.

ORGANIZATIONAL MILESTONES IN 2020

- 30,730 Incident Reports (calls) busiest year in the history of the Department
- The overall Crime Rate in NYCRPD area dropped by 16.58%
- Began providing police services to North Codorus Township, Manheim Township and Heidelberg Township
- Purchased and renovated the former Southwestern Regional Police Department building
- Dedicated the substation in the memory of Officer David Tome
- Criminal Investigations Division was relocated to the Officer David Tome Substation
- Transferred the Southwestern Regional Police Department Pension Plan into the Northern York County Regional Police Pension Plan.
- Consolidated our 457(b) plan to ICMA-RC from multiple platforms

- Northern York County Regional Police Explorers' Post 1445 continued to grow and had 20 members at the end of 2020.
- Sold over 1500 "We Support Our Police" signs to support the Explorers' program
- Officers Erika Eiker, Derek Snyder, Robert Ryman, and Matthew Straub were promoted to Corporal.
- Corporals Kyle McClure and Noah Potteiger were promoted to Sergeant
- Officers Jesus Marmolejos, Timothy McCue, Daniel Paz, Brian Schantz, Destiny Marshall, Michael Miller, and Patrick Gartrell joined the Department.
- Officers Donald Godfrey (30 years) and Todd Wise (25 years) retired.
- Revamped the Department website
- Changed the Department's Record Management System from Visual Alert to CSI Infoshare
- Purchased and deployed a Ford Police Interceptor Utility Hybrid to evaluate the potential cost savings
- Purchased a new, redesigned "Officer Dorothy"
- Decreased the "Unit Cost" for the second consecutive year.
- The Commission presented custom knives to the Officers and staff as an acknowledgement of their hard work and commitment.
- We held our first "Stuff a Police Car" event to benefit Toys for Tots

ORGANIZATIONAL OBJECTIVES FOR 2021

- Renovate and lease out space at the Officer David Tome Substation
- Testing, evaluation and deployment of the BolaWrap Remote Restraint Device
- Acquire WRAP Reality VR Training Simulator
- Migrate NYCRPD to Office 365 for Government and secure cloud storage
- Migrate MVR and Body Worn Camera footage to secure cloud storage
- Replace existing Glock Model 22 handguns with new Glock Model 22 Gen 5
- Continue converting the patrol fleet to hybrid powertrains
- Increase community engagement by attending and hosting community events throughout the jurisdiction.

The governing body (the Commission) is comprised of one elected official from each municipality. As such, Lorreta Wilhide represented Conewago Township, Andrew Kroft represented Dover Borough, Michael Cashman represented Dover Township, Mark Wenrich represented Franklin Township, Matthew Bollinger represented Heidelberg Township, David Brown represented Jackson Township, Rodney Brandstedter represented Manchester Township, Matt Muir and Larry Miller represented Manheim Township, Dennis Luckenbaugh represented North Codorus Township, Nancy Brunk represented North York Borough, and Clark Craumer represented Paradise Township.

Together, our 11 municipalities encompass more than 214 square miles or 23.5% of the total landmass for York County. More than 86,000 people called our jurisdiction home in 2020. This is 19% of the total York County Population.

As we approach our 50th year of service, we look forward to continuing to be the model of police consolidation and municipal cooperation throughout the Commonwealth.

STAFFING

Units of Service

In keeping with the dictates of the "Articles of Agreement", municipalities purchase time by using a "unit of service" concept. Units are currently measured by a formula of 10 hours equaling one unit. Time is monitored in fifteen-minute increments on a daily, weekly and annual basis. This year, the Department managed 125,580 hours of service—117,780 hours of service to the municipalities and an additional 7,800 hours contracted to Spring Grove School District, Dover Area School District and Lincoln Intermediate Unit. These hours are specifically earmarked to/for our School Resource Officer's efforts in schools.

MUNICIPALITY	HOURS		BALANCE	
	Week	Year	Hours	Percent
Conewago Twp	200	10,400	69.57	0.0067
Dover Boro	70	3,640	-7.12	-0.0020
Dover Twp	620	32,240	-39.18	-0.0012
Franklin Twp	75	3,900	-44.09	-0.0113
Heidelberg Twp	80	4,160	2.98	0.0007
Jackson Twp	175	9,100	41.06	0.0045
Manchester Twp	630	32,760	72.64	0.0022
Manheim Twp	55	2,860	-7.01	-0.0025
North Codorus Twp	170	8,840	23.56	0.0027
North York Boro	90	4,680	22.82	0.0049
Paradise Twp	100	5,200	-19.13	-0.0037
NYCRPD	2,265	117,780	116.1	0.000986

TABLE I MUNICIPAL UNITS OF SERVICE

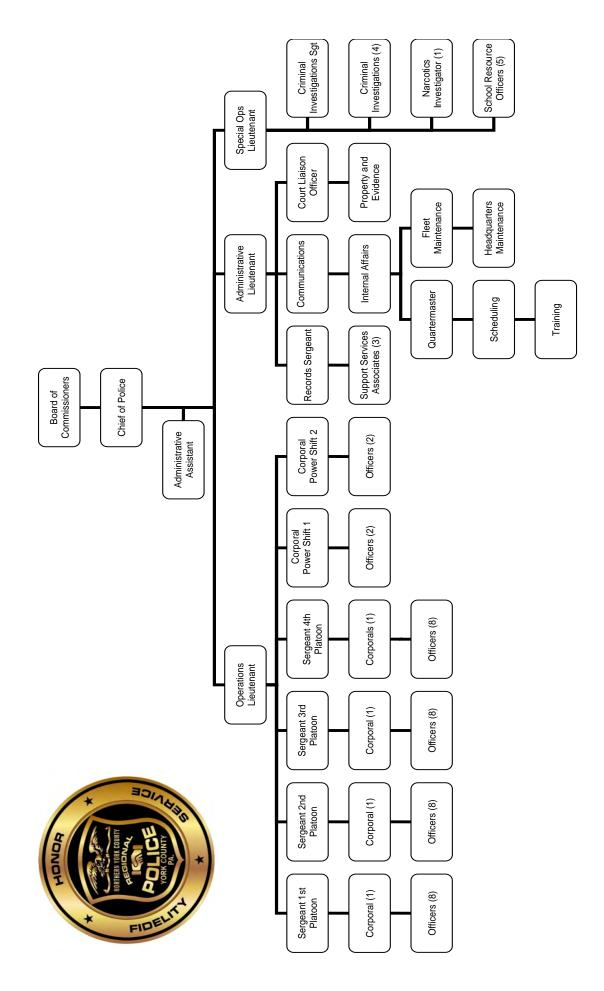
In addition to the unit time, another 824 hours of overtime was worked throughout the year. This was **172.25** hours more than last year. This overtime information is depicted in Table II.

Also, several other overtime duty details— York County Drug Task Force, Center for Traffic Safety DUI Checkpoints, United States Marshal's Fugitive Task Force, and private duty details—were completed for a total reimbursement of \$44,314.01/506.25 hours.

TABLE II OVERTIME

Center for Traffic Safety	170.00
United States Marshal Service	71.50
York County Drug Task Force	27.50
Private Duty Details	237.25
TOTAL REIMBURSED HOURS	506.25

Conewago Twp	77.50
Dover Boro	24.50
Dover Twp	252.25
Franklin Twp	37.25
Heidelberg Twp	6.00
Jackson Twp	52.00
Manchester Twp	238.75
Manheim Twp	15.25
North Codorus Twp	45.75
North York Boro	43.50
Paradise Twp	31.25
TOTAL MUNICIPAL HOURS	824.00



<u>NAME</u>

David L. Lash Gregg A. Anderson Jeremy J. Neidigh John C. Migatulski Jack C Asper II James E. Kulak Jr. Cody M. Becker Christopher A. Irwin Stephen K. McClure Noah S. Potteiger John P. Morlev William I. Nailor Erika L. Eiker Derek A. Snyder Robert H. Ryman Matthew S. Straub Mark W. Allen Joseph T. Jones Joel A. Hopta Jody L. Brininger **Michael Hine** Edward A. Pague Jason D. Greco Matthew T. Chetaitis Mark E. Baker Isaiah E. Emenheiser Stephen E. Lebo Daniel W. Zimmerman Andrew W. Miller Jonathan A. Bailey Zachary T. Grey Matthew T. Cicale Kevin S. Mengel Maxwell A. Ruby Andrew D. Shaffer Tyler J. Zeller Tanner N. Tyson Gage M. Baumgardner David M. Englar Casey I. McCauslin Anthony F. Gelbaugh Austin C. Rardain Zachary S. Werner Brett M. Green Michael B. Warfel Fischer M. Stoltzfus Sean M. Rolick Aaron T. Witmoyer Kyle R. Forry Logan T. Chetaitis Jonathan L. Kane Joshua R. Rudy Jesus C. Marmolejos

PERSONNEL

RANK

Chief of Police Lieutenant Lieutenant Lieutenant Sergeant Sergeant Sergeant Sergeant Corporal/Sergeant Corporal/Sergeant Corporal Corporal Officer/Corporal Officer/Corporal Officer/Corporal Officer/Corporal Officer Officer

ASSIGNMENT

Administration Operations Administration **Special Operations** Patrol/Criminal Investigations Patrol Patrol Patrol/Records Patrol Patrol Patrol Patrol Patrol Patrol SRO/Patrol CLO/Evidence/Patrol Patrol/SRO Investigations Patrol Patrol Investigations/CLO/Evidence Patrol Patrol Patrol/SRO Investigations Patrol Investigations Patrol Patrol Patrol Patrol Patrol Patrol/SRO Patrol Patrol/SRO Patrol/SRO Patrol/Investigations Patrol Patrol

Timothy R. McCue	Officer	Patrol
Daniel B. Paz	Officer	Patrol
Brian S. Schantz	Officer	Patrol
Destiny J. Marshall	Officer	Patrol
Michael A. Miller	Officer	Patrol
Patrick G. Gartrell Jr	Officer	Patrol

<u>NAME</u>

Diane M. Wales Lisa M. Maughlin Rendy L. Stare Lori A. Mummert <u>RANK</u>

ASSIGNMENT

Admin Assistant Sr Supp Serv Assoc Supp Serv Assoc I Supp Serv Assoc II Administration Support Services Support Services Support Services

Thirty-one (31) members of the Department missed no sick time during 2020. The sworn members used an average of 1.488 days sick time, which is up from 1.202 days during 2019. Five officers were off for surgery/recovery during the year; as a result, approximately 1,950.25 hours of work time were missed due to surgery and/or hospitalization. The non-sworn member average was 2.234 days, up from 1.016 days during 2019.

This year we experienced 5 Worker's Compensation claims – one more than last year. The Department established a Safety Committee to review duty-related injuries, discuss ways to prevent injuries, and improve the overall safety of employees while working.

The Department and its members received 90 commendations this year. The Officers and the Department were commended for a job well done by:

- Spring Grove Area School District Dover Area School District Christian School of York Leib Elementary School Lincoln Intermediate Unit #12 Platinum Roadside Services Heidelberg Township Recreation Assoc Representative Seth Grove Starbucks Giant Food Store Logos Academy Boy Scouts of America Crossroads Bible Church Merakey Genesis Church
- Concerns of Police Survivors PA Dottie's Family Market Spring Grove Regional Parks & Rec Mission BBQ West York Police River Rock Academy Friendship Community Church Calvary Lutheran Church Saint Rose of Lima School Whitmoyer Auto Group Dover Lioness Club Newberry Township EMS

We are very proud of this recognition by our peers and the public. The Chief and the Board of Commissioners recognized another 34 officers for their work in 2020. Officer Michael Warfel was named the Department's Officer of the Year.

The Department investigated five conduct complaints that resulted in a suspension. Six other infractions occurred and were investigated which resulted in discipline less than a suspension. In this area, we will continue to focus our efforts on improving.

FIELD SERVICES DIVISION Patrol Section

Calls for Service

In order to understand the workload demands placed on the Department, it is important to have a historical perspective. In other words, where have we come from and where might we be going. To that end, we offer the following ten-year recap of activities. Our base year for this purpose is 2011.

Year	<u># Calls</u>	% Increase/Decrease
2011	28,145	+ 4.91
2012	26,936	- 4.30
2013	25,893	- 3.87
2014	26,127	+ 0.90
2015	26,707	+ 2.22
2016	28,616	+ 7.15
2017	28,919	+ 1.05
2018	29,012	+ 0.32
2019	29,642	+ 2.17
2020	30,730	+ 3.54

This year our call load showed an increase of 3.54%. In 2020, we serviced 30,730 calls for police assistance, which are 1,088 more calls than the previous year. 2020 marked the highest total calls serviced in Department history. Therefore, our ten-year annualized average increase is 14.09%, which is a yearly average increase of 1.409%.

At this point, we will discuss, in some detail, the 30,730 calls serviced. As you review this information, it might be beneficial to understand how authorities look at police activity. Experts report (and authorities generally agree) that of all the calls received for police assistance, approximately 20% will be "Criminal" in nature and 80% will be "Service" in nature. Our figures indicate that 12.37% (3,802) of our total calls (30,730) were criminal in nature and 86.58% (26,607) were service in nature and municipal ordinance violations accounted for 1.05%. Therefore, we appear to be experiencing a less than average amount of criminality and a higher than average amount of service activity in our jurisdiction when compared to the norm.

A breakdown of our total activity has been charted in five general areas. Calls that are criminal in nature, as defined by the Uniform Crime Report, are a combination of 645 Part I offenses and 3,157 Part II offenses. Calls that are service in nature are a combination of 1,715 traffic crashes investigated, 321 ordinance violations and 26,607 incidents that have not been classified as criminal in nature and may best be described as service calls.

<u>Activity</u>

The Field Services Division, Patrol Section, issued 12,324 traffic citations this year. This is an increase of 974 compared to 2019. For historical reference, our traffic enforcement index has, in the past years, moved both higher and lower.

The Board should know that the enforcement index is determined by dividing the number of injury/fatal accidents into the number of citations issued. An optimum enforcement index is 10-20 citations for every injury accident according to authorities in the field. A five year overview is as follows:

Year	Citations	Injury/Fatal Accidents	Traffic Enforcement Index
2020	12,324	242	50.93
2019	11,350	256	44.36
2018	12,277	285	43.08
2017	12,405	269	46.12
2016	13,738	310	44.32

TRAFFIC ENFORCEMENT	2019	2020	19/20
Citations	11350	12324	974
Written Warnings	2567	2685	118
Faulty Equipment Cards	1564	1417	-147
Parking Tickets	214	129	-85
Abandoned Vehicles	365	193	-172
Parking Warnings	58	10	-48

Patrol conducted no less than 16,758 traffic-related investigations in 2020 or nearly 46 per day, on average, or one traffic investigation every 31 minutes. None of this activity is classified as a reportable case and, therefore, is not tallied in the call-load figures expressed elsewhere on this report.

In 2020, 248 persons were charged with "Driving Under the Influence" (DUI), which decreased from 260 DUIs effected in 2019. Northern York County Regional Police officers continue to arrest intoxicated drivers at a far greater rate than their counterparts across the state. A tenyear recap illustrates the efforts made to keep our citizens safe.

2020 - 248
2019 - 260
2018 - 327
2017 - 333
2016 - 373
2015 - 393
2014 - 365
2013 - 431
2012 - 424
2011 - 472

There were 35 drunk drivers involved in motor vehicle accidents, which reflects 14.11% of the total drivers charged with DUI. Those arrested for DUI, on average, had a blood alcohol concentration of .171% more than 2.13 times the legal limit. The highest blood alcohol reported in 2020 was .414% or 5.18 times the legal limit.

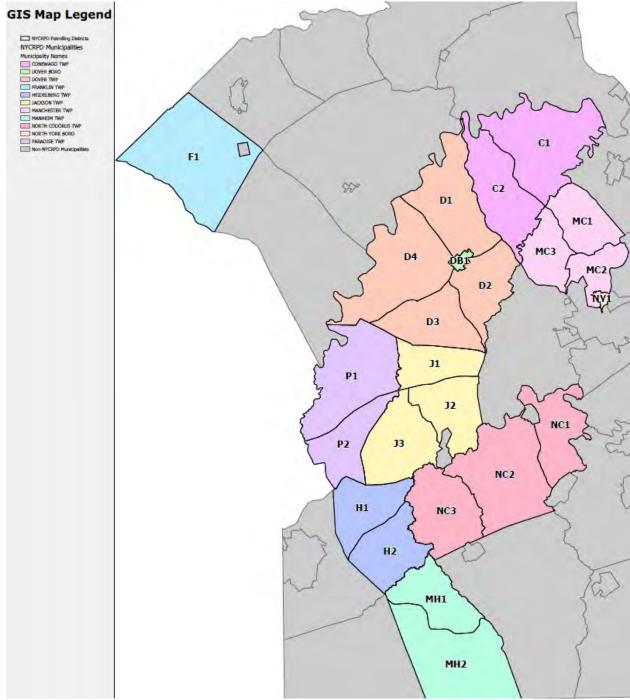
There were 11 DUI offenders who were under the age of 21. This accounted for 4.43% of the total.

DUI arrests, where drugs are the cause of intoxication, are classified by the higher UCR value attached to drug usage. During 2020, twenty-seven (27) "Drivers Under the Influence" were found to be under the influence of drugs and, therefore, charged with DUI/Drugs and, as a result, removed from the population of traditional "Drivers Under the Influence" for accurate reporting.

The Department also engaged in a York County program called "Target 25". Statistically, 25% of the DUI offenders have been charged with DUI previously. Offenders that are not first time offenders are charged, and arraigned and placed under supervision immediately. The purpose of this program is to monitor repeat offenders quicker, thus making the roadways safer. During 2020, we processed 78 offenders as "Target 25".

INDIVIDUAL MUNICIPALITY OVERVIEW

NYCRPD Patrol District Map



Map Courtesy of Dover Township GIS - Nathan Stone

CONEWAGO TOWNSHIP	2018	2019	2020	19/20
Service Hours per Week	200	200	200	C
Overtime Hours	64.75	67.75	77.5	9.75
SERIOUS CRIME-PART I OFFENSES				
Homicide/Inv. Manslaughter	0	1	0	-1
Rape	0	0	1	1
Robbery	1	1	0	-1
Aggravated Assault	1	2	7	5
Burglary	17	8	4	-4
Theft	46	73	51	-22
Auto Theft	7	4	7	
Arson	1	0	0	(
*TOTAL PART I CRIMES	73	89	70	-19
CRIME RATE/CRIMES PER 100,000	886.14	1080.36	823.82	-256.54
LESS SERIOUS CRIME - PART II OFFENSES				
Simple Assault	60	63	49	-14
	2	0	49	
Forgery Fraud	26	22	27	2
Receiving Stolen Property	20	1	0	-1
Vandalism	22	14	21	-
Possession of Weapons	0	14	21	
Prostitution	0	0	2	(
Sex Offenses	21	19	13	-6
Drugs Laws	9	19	13	-t 3
Family Offenses	20	14	5	
DUI	<u>20</u> 19	14	5 14	
Liquor Law	19		14	
Public Drunkenness	7	1	3) -:
Disorderly Conduct	26	33	31	-2
All Others	49	54	51	
*TOTAL PART II CRIMES	262	258	233	-25
TOTAL CRIMINAL ARRESTS	195	174	159	-15
MUNICIPAL ORDINANCE VIOLATIONS				
Abandoned Vehicles	54	193	16	-17
Curfew Violations	5	0	1	
Other Ordinance Violations	16	23	8	-15
*TOTAL ORDINANCE VIOLATIONS	75	216	25	-191
CRASH DATA				
Injury Accidents	36	31	21	-1(
Non-Injury Accidents	198	208	178	-30
Fatal Accidents	100	1	1/0	(
*TOTAL CRASHES	235	240	200	-4(
*ALL OTHER CALLS	2485	2431	2170	-26
* = TOTAL CALLS FOR SERVICE	3130	3234	2699	-53

CONEWAGO TOWNSHIP	2018	2019	2020	19/20
ENFORCEMENT - TRAFFIC				
Traffic Citations	736	615	651	36
Warnings/Equipment Violations	287	236	200	-36
Parking Tickets/Warnings	5	13	3	-10
Traffic Enforcement Index	19.89	19.22	29.59	10.37
ALARM DATA				
Burglary/Hold Up	107	111	77	-34
Fire/Carbon Monoxide	51	42	75	33
Panic	6	14	0	-14
All Others	11	8	4	-4
OTHER NOTABLE CALLS				
Non-Criminal Death Investigations	9	12	7	-5
Mental Health Calls	36	27	28	1
Non-Criminal Domestics	76	75	77	2
Naloxone/Overdoses	3	2	7	5
Warrants	28	25	9	-16
PFA Filed	17	17	11	-6
Tip Line			24	
CRIMINAL INVESTIGATIONS				
Criminal Investigations Assigned	121	97	59	-38
Criminal Investigations Closed	93	59	57	-2
Criminal Arrests	195	174	159	-15

DOVER BOROUGH	2018	2019	2020	19/20
Service Hours per Week	70	70	70	C
Overtime Hours	54.25	13.5	24.5	11
SERIOUS CRIME-PART I OFFENSES				
Homicide/Inv. Manslaughter	0	0	0	(
Rape	1	0	0	(
Robbery	0	0	0	(
Aggravated Assault	1	2	1	
Burglary	2	2	0	-2
Theft	32	25	17	-8
Auto Theft	1	1	0	
Arson	0	0	0	(
*TOTAL PART I CRIMES	37	30	18	-12
CRIME RATE/CRIMES PER 100,000	1858.36	1506.78	905.43	-601.35
LESS SERIOUS CRIME - PART II OFFENSES				
Simple Assault	29	14	16	
Forgery	0	0	0	(
Fraud	2	3	10	
Receiving Stolen Property	2	0	0	(
Vandalism	9	13	4	-(
Possession of Weapons	7	1	0	-*
Prostitution	0	0	0	(
Sex Offenses	6	5	2	-3
Drugs Laws	9	7	15	8
Family Offenses	3	4	1	-:
DUI	6	4	2	-2
Liquor Law	1	2	1	
Public Drunkenness	2	0	3	
Disorderly Conduct	33	34	25	-(
	18	13	19	
*TOTAL PART II CRIMES	127	100	98	-2
TOTAL CRIMINAL ARRESTS	113	73	79	ł
MUNICIPAL ORDINANCE VIOLATIONS				
Abandoned Vehicles	1	8	4	-4
Curfew Violations	2	0	0	
Other Ordinance Violations	4	6	3	-;
*TOTAL ORDINANCE VIOLATIONS	7	14	7	-,
CRASH DATA				
Injury Accidents	5	3	0	-:
Non-Injury Accidents	34	43	25	-18
Fatal Accidents	0	0	0	
*TOTAL CRASHES	39	46	25	-2
*ALL OTHER CALLS	967	969	679	-290
* = TOTAL CALLS FOR SERVICE	1177	1159	827	-332

DOVER BOROUGH	2018	2019	2020	19/20
ENFORCEMENT - TRAFFIC				
Traffic Citations	533	501	507	6
Warnings/Equipment Violations	329	304	196	-108
Parking Tickets/Warnings	2	2	0	-2
Traffic Enforcement Index	106.60	167.00	507.00	340.00
ALARM DATA				
Burglary/Hold Up	65	27	6	-21
Fire/Carbon Monoxide	4	10	5	-5
Panic	2	1	0	-1
All Others	3	2	1	-1
OTHER NOTABLE CALLS				
Non-Criminal Death Investigations	4	4	2	-2
Mental Health Calls	10	18	3	-15
Non-Criminal Domestics	21	20	20	0
Naloxone/Overdoses	1	4	1	-3
Warrants	13	11	8	-3
PFA Filed	6	2	2	0
Tip Line			10	
CRIMINAL INVESTIGATIONS				
Criminal Investigations Assigned	27	23	14	-9
Criminal Investigations Closed	23	17	11	-6
Criminal Arrests	113	73	79	6

DOVER TOWNSHIP	2018	2019	2020	19/20
Service Hours per Week	620	620	620	0
Overtime Hours	148.25	203.75	252.25	48.5
SERIOUS CRIME-PART I OFFENSES				
	0	0	0	0
Homicide/Inv. Manslaughter	4	2	1	0 -1
Rape	4	2	2	
Robbery				0
Aggravated Assault	9 15	6	10	4 1
Burglary		11	12	
Theft	128	105	90	-15
Auto Theft	3	5 0	<u>11</u>	<u> </u>
Arson *TOTAL PART I CRIMES	160	131	127	-4
CRIME RATE/CRIMES PER 100,000	741.15	606.82	580.07	-26.75
LESS SERIOUS CRIME - PART II OFFENSES				
Simple Assault	144	149	145	-4
Forgery	3	6	6	0
Fraud	50	67	86	19
Receiving Stolen Property	1	1	0	-1
Vandalism	63	52	74	22
Possession of Weapons	6	7	6	-1
Prostitution	1	0	0	0
Sex Offenses	46	30	35	5
Drugs Laws	70	81	64	-17
Family Offenses	28	35	23	-12
DUI	55	38	42	4
Liquor Law	5	4	4	0
Public Drunkenness	19	11	13	2
Disorderly Conduct	119	111	100	-11
All Others	114	97	146	49
*TOTAL PART II CRIMES	724	689	744	55
TOTAL CRIMINAL ARRESTS	527	491	464	-27
MUNICIPAL ORDINANCE VIOLATIONS				
Abandoned Vehicles	41	37	44	7
Curfew Violations	6	10	4	-6
Other Ordinance Violations	39	39	23	-16
*TOTAL ORDINANCE VIOLATIONS	86	86	71	-15
CRASH DATA				
Injury Accidents	59	48	46	-2
Non-Injury Accidents	280	279	269	-10
Fatal Accidents	1	1	2	1
*TOTAL CRASHES	340	328	317	-11
*ALL OTHER CALLS	6930	6563	6602	39
* = TOTAL CALLS FOR SERVICE	8240	7797	7861	64

DOVER TOWNSHIP	2018	2019	2020	19/20
ENFORCEMENT - TRAFFIC				
Traffic Citations	2413	2265	1976	-289
Warnings/Equipment Violations	1023	975	883	-92
Parking Tickets/Warnings	96	33	22	-11
Traffic Enforcement Index	40.22	46.22	41.17	-5.06
ALARM DATA				
Burglary/Hold Up	210	200	195	-5
Fire/Carbon Monoxide	43	48	112	64
Panic	19	18	0	-18
All Others	30	40	12	-28
OTHER NOTABLE CALLS				
Non-Criminal Death Investigations	24	30	28	-2
Mental Health Calls	93	106	85	-21
Non-Criminal Domestics	149	155	168	13
Naloxone/Overdoses	4	6	13	7
Warrants	83	62	46	-16
PFA Filed	70	81	120	39
Tip Line			224	
CRIMINAL INVESTIGATIONS				
Criminal Investigations Assigned	294	208	189	-19
Criminal Investigations Closed	246	149	161	12
Criminal Arrests	527	491	464	-27

FRANKLIN TOWNSHIP	2018	2019	2020	19/20
Service Hours per Week	75	75	75	C
Overtime Hours	11.25	66.25	37.25	-29
SERIOUS CRIME-PART I OFFENSES				
Homicide/Inv. Manslaughter	0	0	0	(
Rape	0	0	0	(
Robbery	1	0	0	(
Aggravated Assault	0	2	4	14
Burglary	1	2	5	
Theft	18	10	21	11
Auto Theft	0	0	0	(
Arson	0	1	1	(
*TOTAL PART I CRIMES	20	15	31	16
CRIME RATE/CRIMES PER 100,000	407.83	305.87	634.73	328.85
LESS SERIOUS CRIME - PART II OFFENSES				
Simple Assault	32	25	28	3
Forgery	1	0	1	1
Fraud	4	4	6	2
Receiving Stolen Property	0	0	2	2
Vandalism	4	8	14	6
Possession of Weapons	0	0	2	2
Prostitution	0	0	2	2
Sex Offenses	5	16	4	-12
Drugs Laws	5	5	2	-3
Family Offenses	2	6	2	-4
DUI	5	4	1	-3
Liquor Law	1	0	0	(
Public Drunkenness	0	0	3	
Disorderly Conduct	19	14	11	
All Others	12	27	20	-7
*TOTAL PART II CRIMES	90	109	98	-11
TOTAL CRIMINAL ARRESTS	69	67	59	-8
MUNICIPAL ORDINANCE VIOLATIONS				
Abandoned Vehicles	4	5	3	-2
	•	-	0	
Curfew Violations Other Ordinance Violations	1 5	0		(
*TOTAL ORDINANCE VIOLATIONS	5 10	2	0	-2
TOTAL ORDINANCE VIOLATIONS	10	/	5	=
CRASH DATA				
Injury Accidents	16	10	7	-3
Non-Injury Accidents	57	37	34	-3
Fatal Accidents	1	1	1	(
*TOTAL CRASHES	74	48	42	-6
*ALL OTHER CALLS	1096	1085	1004	-81
* = TOTAL CALLS FOR SERVICE	1290	1264	1178	-86

FRANKLIN TOWNSHIP	2018	2019	2020	19/20
ENFORCEMENT - TRAFFIC				
Traffic Citations	833	656	722	66
Warnings/Equipment Violations	125	94	78	-16
Parking Tickets/Warnings	24	15	3	-12
Traffic Enforcement Index	49.00	59.64	90.25	30.61
ALARM DATA				
Burglary/Hold Up	43	19	29	10
Fire/Carbon Monoxide	5	6	20	14
Panic	0	1	0	-1
All Others	3	8	0	-8
OTHER NOTABLE CALLS				
Non-Criminal Death Investigations	5	6	6	0
Mental Health Calls	23	20	19	-1
Non-Criminal Domestics	35	23	36	13
Naloxone/Overdoses	0	0	1	1
Warrants	6	6	0	-6
PFA Filed	7	6	5	-1
Tip Line			17	
CRIMINAL INVESTIGATIONS				
Criminal Investigations Assigned	28	36	28	-8
Criminal Investigations Closed	18	20	23	3
Criminal Arrests	69	67	59	-8

HEIDELBERG TOWNSHIP	2018	2019	2020	19/20
Service Hours per Week			80	80
Overtime Hours			6	6
SERIOUS CRIME-PART I OFFENSES				
			0	0
Homicide/Inv. Manslaughter				
Rape			0	0
Robbery			0	0
Aggravated Assault			1	1
Burglary			4	4
Theft			10	10
Auto Theft Arson			1	1
*TOTAL PART I CRIMES	0	0	0 16	0 16
CRIME RATE/CRIMES PER 100,000	0.00	0.00	525.45	525.45
LESS SERIOUS CRIME - PART II OFFENSES				
Simple Assault			9	9
Forgery			0	0
Fraud			11	11
Receiving Stolen Property			0	0
Vandalism			6	6
Possession of Weapons			1	1
Prostitution			0	0
Sex Offenses			9	9
Drugs Laws			10	10
Family Offenses			0	0
DUI			12	12
Liquor Law			0	0
Public Drunkenness			1	1
Disorderly Conduct			9	9
All Others			16	16
*TOTAL PART II CRIMES	0	0	84	84
TOTAL CRIMINAL ARRESTS			45	45
TOTAL CRIMINAL ARRESTS			40	40
MUNICIPAL ORDINANCE VIOLATIONS				
Abandoned Vehicles			5	5
Curfew Violations			0	0
Other Ordinance Violations			4	4
*TOTAL ORDINANCE VIOLATIONS	0	0	9	9
CRASH DATA				
Injury Accidents			16	16
Non-Injury Accidents			69	69
Fatal Accidents			09	03
*TOTAL CRASHES	0	0	85	85
*ALL OTHER CALLS			733	733
* = TOTAL CALLS FOR SERVICE	0	0	926	926

HEIDELBERG TOWNSHIP	2018	2019	2020	19/20
ENFORCEMENT - TRAFFIC				
Traffic Citations			386	386
Warnings/Equipment Violations			190	190
Parking Tickets/Warnings			0	0
Traffic Enforcement Index			24.13	24.13
ALARM DATA				
Burglary/Hold Up			51	51
Fire/Carbon Monoxide			19	19
Panic			0	0
All Others			2	2
OTHER NOTABLE CALLS				
Non-Criminal Death Investigations			5	5
Mental Health Calls			14	14
Non-Criminal Domestics			11	11
Naloxone/Overdoses			2	2
Warrants			4	4
PFA Filed			0	0
Tip Line			5	
CRIMINAL INVESTIGATIONS				
Criminal Investigations Assigned			35	35
Criminal Investigations Closed			25	25
Criminal Arrests			45	45

JACKSON TOWNSHIP	2018	2019	2020	19/20
Service Hours per Week	175	175	175	(
Overtime Hours	72.75	43.25	52	8.75
SERIOUS CRIME-PART I OFFENSES Homicide/Inv. Manslaughter		0	0	
	0	0) ^-
Rape	1	1	0	
Robbery	1	1	1	(
Aggravated Assault	1	2	3	
Burglary	6	10	4	-(
Theft	43	48	29	-1
Auto Theft	2	3	0	-:
Arson *TOTAL PART I CRIMES	54	0 65	37	-28
CRIME RATE/CRIMES PER 100,000	665.27	800.79	443.33	-357.46
LESS SERIOUS CRIME - PART II OFFENSES				
Simple Assault	62	52	61	(
Forgery	0	2	3	
Fraud	14	13	15	
Receiving Stolen Property	0	0	1	
Vandalism	27	32	29	-:
Possession of Weapons	3	5	3	-2
Prostitution	0	0	0	(
Sex Offenses	13	12	18	(
Drugs Laws	19	23	28	Ę
Family Offenses	13	6	6	(
DUI	22	21	19	-:
Liquor Law	1	1	5	4
Public Drunkenness	2	3	5	
Disorderly Conduct	38	65	25	-4
All Others	48	59	60	
*TOTAL PART II CRIMES	262	294	278	-1(
TOTAL CRIMINAL ARRESTS	188	206	213	
	100	200	215	
MUNICIPAL ORDINANCE VIOLATIONS				
Abandoned Vehicles	14	10	6	-4
Curfew Violations	0	0	1	
Other Ordinance Violations	35	18	10	
*TOTAL ORDINANCE VIOLATIONS	49	28	17	-1
CRASH DATA				
Injury Accidents	29	28	20	-8
Non-Injury Accidents	161	167	130	-3
Fatal Accidents	1	0	1	
*TOTAL CRASHES	191	195	151	-4
*ALL OTHER CALLS	2545	2763	2408	-35
	<u></u>	00.47	0001	4-
* = TOTAL CALLS FOR SERVICE	3101	3347	2891	-45

JACKSON TOWNSHIP	2018	2019	2020	19/20
ENFORCEMENT - TRAFFIC				
Traffic Citations	1163	1043	788	-255
Warnings/Equipment Violations	481	461	364	-97
Parking Tickets/Warnings	97	60	12	-48
Traffic Enforcement Index	38.77	37.25	37.52	0.27
ALARM DATA				
Burglary/Hold Up	130	161	152	-9
Fire/Carbon Monoxide	28	27	48	21
Panic	9	13	0	-13
All Others	14	11	2	-9
OTHER NOTABLE CALLS				
Non-Criminal Death Investigations	9	8	10	2
Mental Health Calls	37	47	27	-20
Non-Criminal Domestics	57	50	52	2
Naloxone/Overdoses	1	3	0	-3
Warrants	36	30	12	-18
PFA Filed	15	11	11	0
Tip Line			24	
CRIMINAL INVESTIGATIONS				
Criminal Investigations Assigned	82	81	60	-21
Criminal Investigations Closed	58	48	63	15
Criminal Arrests	188	206	213	7

MANCHESTER TOWNSHIP	2018	2019	2020	19/20
Service Hours per Week	630	630	630	0
Overtime Hours	173.5	178.25	238.75	60.5
SERIOUS CRIME-PART I OFFENSES				
Homicide/Inv. Manslaughter	2	0	0	C
Rape	3	1	1	C
Robbery	5	4	6	2
Aggravated Assault	4	9	17	8
Burglary	31	15	11	-4
Theft	195	177	175	-2
Auto Theft	18	22	16	-6
Arson	2	3	0	-3
*TOTAL PART I CRIMES	260	231	226	-5
CRIME RATE/CRIMES PER 100,000	1401.39	1245.08	1211.93	-33.16
LESS SERIOUS CRIME - PART II OFFENSES		100	100	_
Simple Assault	105	133	128	-5
Forgery	8	5	4	-1
Fraud	61	49	63	14
Receiving Stolen Property	3	7	6	-1
Vandalism	56	61	69	8
Possession of Weapons	4	6	11	5
Prostitution	1	1	0	-1
Sex Offenses	26	25	36	11
Drugs Laws	123	140	222	82
Family Offenses	23	20	17	-3
DUI	121	98	86	-12
Liquor Law	6	8	8	C
Public Drunkenness	44	40	37	-3
Disorderly Conduct	94	87	108	21
	171	196	212	16
*TOTAL PART II CRIMES	846	876	1007	131
TOTAL CRIMINAL ARRESTS	798	745	827	82
MUNICIPAL ORDINANCE VIOLATIONS	46	40	25	
Abandoned Vehicles	46	49	35	-14
Curfew Violations	17	17	5	-12
Other Ordinance Violations *TOTAL ORDINANCE VIOLATIONS	79 142	59 125	36 76	<u>-23</u> -49
TOTAL ORDINANCE VIOLATIONS	142	120	70	-45
CRASH DATA				
Injury Accidents	105	94	68	-26
Non-Injury Accidents	682	705	543	-162
Fatal Accidents	1	0	1	1
*TOTAL CRASHES	788	799	612	-187
*ALL OTHER CALLS	6999	7181	6533	-648
* = TOTAL CALLS FOR SERVICE	9035	9213	8454	-759

MANCHESTER TOWNSHIP	2018	2019	2020	19/20
ENFORCEMENT - TRAFFIC				
Traffic Citations	5269	5148	4789	-359
Warnings/Equipment Violations	2025	1601	1366	-235
Parking Tickets/Warnings	53	32	6	-26
Traffic Enforcement Index	49.71	54.77	69.41	14.64
ALARM DATA				
Burglary/Hold Up	681	615	556	-59
Fire/Carbon Monoxide	166	153	190	37
Panic	44	48	0	-48
All Others	28	25	19	-6
OTHER NOTABLE CALLS				
Non-Criminal Death Investigations	15	28	28	0
Mental Health Calls	93	77	97	20
Non-Criminal Domestics	121	135	155	20
Naloxone/Overdoses	14	20	37	17
Warrants	275	257	140	-117
PFA Filed	22	20	17	-3
Tip Line			115	
CRIMINAL INVESTIGATIONS				
Criminal Investigations Assigned	206	187	158	-29
Criminal Investigations Closed	168	158	144	-14
Criminal Arrests	798	745	827	82

MANHEIM TOWNSHIP	2018	2019	2020	19/20
Service Hours per Week			55	55
Overtime Hours			15.25	15.25
SERIOUS CRIME-PART I OFFENSES				
Homicide/Inv. Manslaughter			0	0
Rape			0	0
Robbery			0	C
Aggravated Assault			1	1
Burglary			1	1
Theft			2	2
Auto Theft			1	1
Arson			1	1
*TOTAL PART I CRIMES	0	0	6	6
CRIME RATE/CRIMES PER 100,000	0.00	0.00	171.53	171.53
LESS SERIOUS CRIME - PART II OFFENSES				
Simple Assault			13	13
Forgery			0	0
Fraud			8	8
Receiving Stolen Property			1	1
Vandalism			4	4
Possession of Weapons			0	0
Prostitution			0	0
Sex Offenses			2	2
Drugs Laws			6	6
Family Offenses			4	4
DUI			5	5
Liquor Law			0	C
Public Drunkenness			1	1
Disorderly Conduct			3	3
All Others			10	10
*TOTAL PART II CRIMES	0	0	57	57
TOTAL CRIMINAL ARRESTS			43	43
MUNICIPAL ORDINANCE VIOLATIONS				
Abandoned Vehicles			1	1
Curfew Violations			0	0
Other Ordinance Violations			1	1
*TOTAL ORDINANCE VIOLATIONS	0	0	2	2
CRASH DATA				
			10	40
Injury Accidents			10 29	10
Non-Injury Accidents				29
Fatal Accidents *TOTAL CRASHES	0	0	0 39	C 39
	0	0	- 39	38
*ALL OTHER CALLS			587	587
* = TOTAL CALLS FOR SERVICE	0	0	691	691

MANHEIM TOWNSHIP	2018	2019	2020	19/20
ENFORCEMENT - TRAFFIC				
Traffic Citations			335	335
Warnings/Equipment Violations			81	81
Parking Tickets/Warnings			0	0
Traffic Enforcement Index			33.50	33.50
ALARM DATA				
Burglary/Hold Up			19	19
Fire/Carbon Monoxide			10	10
Panic			0	0
All Others			0	0
OTHER NOTABLE CALLS				
Non-Criminal Death Investigations			6	6
Mental Health Calls			9	9
Non-Criminal Domestics			10	10
Naloxone/Overdoses			2	2
Warrants			6	6
PFA Filed			0	0
Tip Line			4	
CRIMINAL INVESTIGATIONS				
Criminal Investigations Assigned			23	23
Criminal Investigations Closed			14	14
Criminal Arrests	1		43	43

NORTH CODORUS TOWNSHIP	2018	2019	2020	19/20
Service Hours per Week			170	170
Overtime Hours			45.75	45.75
SERIOUS CRIME-PART I OFFENSES				
Homicide/Inv. Manslaughter			0	(
Rape			0	C
Robbery			0	(
Aggravated Assault			5	5
Burglary			2	2
Theft			32	32
Auto Theft			5	5
Arson			0	(
*TOTAL PART I CRIMES	0	0	44	44
CRIME RATE/CRIMES PER 100,000	0.00	0.00	484.90	484.90
LESS SERIOUS CRIME - PART II OFFENSES				
Simple Assault			55	55
Forgery			0	(
Fraud			20	20
Receiving Stolen Property			1	1
Vandalism			23	23
Possession of Weapons			1	1
Prostitution			0	C
Sex Offenses			9	9
Drugs Laws			22	22
Family Offenses			7	7
DUI			12	
Liquor Law			0	(
Public Drunkenness			3	3
Disorderly Conduct			24	24
All Others			51	51
*TOTAL PART II CRIMES	0	0	228	228
TOTAL CRIMINAL ARRESTS			156	150
TOTAL CRIVINAL ARRESTS			001	156
MUNICIPAL ORDINANCE VIOLATIONS				
Abandoned Vehicles			6	6
Curfew Violations			0	C
Other Ordinance Violations			4	2
*TOTAL ORDINANCE VIOLATIONS	0	0	10	10
CRASH DATA				
Injury Accidents			30	30
Non-Injury Accidents			107	107
Fatal Accidents			0	(
*TOTAL CRASHES	0	0	137	137
*ALL OTHER CALLS			1896	1896
* = TOTAL CALLS FOR SERVICE	0	0	2315	2315

NORTH CODORUS TOWNSHIP	2018	2019	2020	19/20
ENFORCEMENT - TRAFFIC				
Traffic Citations			799	799
Warnings/Equipment Violations			287	287
Parking Tickets/Warnings			1	1
Traffic Enforcement Index			26.63	26.63
ALARM DATA				
Burglary/Hold Up			92	92
Fire/Carbon Monoxide			39	39
Panic			0	0
All Others			1	1
OTHER NOTABLE CALLS				
Non-Criminal Death Investigations			7	7
Mental Health Calls			37	37
Non-Criminal Domestics			53	53
Naloxone/Overdoses			2	2
Warrants			15	15
PFA Filed			19	19
Tip Line			67	
CRIMINAL INVESTIGATIONS				
Criminal Investigations Assigned			56	56
Criminal Investigations Closed			47	47
Criminal Arrests			156	156

NORTH YORK BOROUGH	2018	2019	2020	19/20
Service Hours per Week	90	90	90	0
Overtime Hours	90	61.5	43.5	-18
SERIOUS CRIME-PART I OFFENSES				
Homicide/Inv. Manslaughter	0	0	0	
	1	1	0	-1
Rape			5	
Robbery	1	4		1
Aggravated Assault	4	6	9	
Burglary	8	3	4	1
Theft	34	28	35	7
Auto Theft	3	3	3	(
Arson *TOTAL PART I CRIMES	0 51	0 45	0 56	(11
	0.			
CRIME RATE/CRIMES PER 100,000	2507.37	2212.39	2762.70	550.31
LESS SERIOUS CRIME - PART II OFFENSES				
Simple Assault	52	65	53	-12
Forgery	0	0	0	(
Fraud	10	9	11	2
Receiving Stolen Property	0	2	0	-2
Vandalism	31	23	28	5
Possession of Weapons	2	3	3	C
Prostitution	0	0	0	C
Sex Offenses	8	6	5	-1
Drugs Laws	50	28	36	8
Family Offenses	5	5	2	-3
DUI	32	17	9	-8
Liquor Law	1	0	2	2
Public Drunkenness	13	10	6	-4
Disorderly Conduct	51	47	37	-10
All Others	29	39	46	7
*TOTAL PART II CRIMES	284	254	238	-16
		0.10	170	
TOTAL CRIMINAL ARRESTS	238	210	178	-32
MUNICIPAL ORDINANCE VIOLATIONS				
Abandoned Vehicles	44	46	64	18
Curfew Violations	8	4	0	-4
Other Ordinance Violations	30	21	22	1
TOTAL ORDINANCE VIOLATIONS	82	71	86	15
CRASH DATA				
Injury Accidents	3	7	5	-2
Non-Injury Accidents	47	57	33	-24
Fatal Accidents	0	0	0	
*TOTAL CRASHES	50	64	38	-26
	1000	4045	4 475	47
*ALL OTHER CALLS	1328	1945	1475	-47(
* = TOTAL CALLS FOR SERVICE	1795	2378	1894	-484

NORTH YORK BOROUGH	2018	2019	2020	19/20
ENFORCEMENT - TRAFFIC				
Traffic Citations	769	644	969	325
Warnings/Equipment Violations	299	205	252	47
Parking Tickets/Warnings	172	98	95	-3
Traffic Enforcement Index	256.33	92.00	193.80	101.80
ALARM DATA				
Burglary/Hold Up	51	26	37	11
Fire/Carbon Monoxide	22	17	22	5
Panic	3	1	0	-1
All Others	1	4	2	-2
OTHER NOTABLE CALLS				
Non-Criminal Death Investigations	5	4	4	0
Mental Health Calls	23	35	41	6
Non-Criminal Domestics	35	35	38	3
Naloxone/Overdoses	0	4	5	1
Warrants	6	55	22	-33
PFA Filed	7	5	11	6
Tip Line			46	
CRIMINAL INVESTIGATIONS				
Criminal Investigations Assigned	63	31	45	14
Criminal Investigations Closed	50	30	30	0
Criminal Arrests	238	210	178	-32

PARADISE TOWNSHIP	2018	2019	2020	19/20
Service Hours per Week	100	100	100	(
Overtime Hours	14	17.5	31.25	13.75
SERIOUS CRIME-PART I OFFENSES				
Homicide/Inv. Manslaughter	0	0	0	(
Rape	0	0	0	(
Robbery	0	1	2	
Aggravated Assault	0	4	1	-:
Burglary	4	3	0	-:
Theft	15	11	10	-
Auto Theft	0	1	1	
Arson	0	0	0	(
*TOTAL PART I CRIMES	19	20	14	-6
CRIME RATE/CRIMES PER 100,000	475.71	500.75	340.14	-160.62
LESS SERIOUS CRIME - PART II OFFENSES				
Simple Assault	35	20	20	(
Forgery	0	1	0	
Fraud	8	8	5	- -;
Receiving Stolen Property	1	0	0	(
Vandalism	8	7	4	-:
Possession of Weapons	2	1	0	
Prostitution	0	0	0	- (
Sex Offenses	6	4	6	
Drugs Laws	12	12	8	-4
Family Offenses	4	12	4	-6
DUI	17	9	18	-(
Liquor Law	1	3	10	-:
Public Drunkenness	3	1	5	
Disorderly Conduct		22	6	-1
All Others	19	22	15	
*TOTAL PART II CRIMES	131	121	92	-8
				_
TOTAL CRIMINAL ARRESTS	105	88	74	-14
MUNICIPAL ORDINANCE VIOLATIONS				
Abandoned Vehicles	4	17	9	
Curfew Violations	1	0	0	
Other Ordinance Violations	4	2	6	
TOTAL ORDINANCE VIOLATIONS	9	19	15	-4
CRASH DATA	26	20	13	4.
Injury Accidents	26 78	30 71	57	-1 -1-
Non-Injury Accidents				
Fatal Accidents *TOTAL CRASHES	105	102	0	-3
TOTAL GRASHES	105	102	70	-3
*ALL OTHER CALLS	979	993	805	-18
* = TOTAL CALLS FOR SERVICE	1243	1255	996	-25

PARADISE TOWNSHIP	2018	2019	2020	19/20
ENFORCEMENT - TRAFFIC				
Traffic Citations	561	478	402	-76
Warnings/Equipment Violations	263	255	204	-51
Parking Tickets/Warnings	1	19	0	-19
Traffic Enforcement Index	20.78	15.42	30.92	15.50
ALARM DATA				
Burglary/Hold Up	43	40	32	-8
Fire/Carbon Monoxide	10	6	21	15
Panic	0	3	0	-3
All Others	6	4	1	-3
OTHER NOTABLE CALLS				
Non-Criminal Death Investigations	3	5	3	-2
Mental Health Calls	15	17	13	-4
Non-Criminal Domestics	20	9	11	2
Naloxone/Overdoses	3	0	1	1
Warrants	13	10	5	-5
PFA Filed	7	1	1	0
Tip Line			12	
CRIMINAL INVESTIGATIONS				
Criminal Investigations Assigned	25	26	20	-6
Criminal Investigations Closed	20	16	13	-3
Criminal Arrests	105	88	74	-14

Serious Crime

The 645 reported crimes classified as Part I Offenses under the FBI Uniform Crime Report System are <u>the most serious crimes</u>. Serious crime was up 3.36% (21 incidents) in our entire jurisdiction. This increase is attributable to the expansion of our jurisdiction and not an indication of higher crime. Part I crimes include: Homicide, Manslaughter, Rape, Robbery, Aggravated Assault, Burglary, Theft, Auto Theft and Arson. Our overall Department clearance rate for these crimes is **45.74%** compared to 45.99% in 2019.

CRIME	REPO	2019/2020		
CLASSIFICATION	2018	2019	2020	Inc/Dec
Homicide/Inv. Man	2	1	0	-1
Rape	10	4	3	-1
Robbery	10	13	16	3
Aggravated Assault	20	33	59	26
Burglary	84	53	47	-6
Theft	511	478	472	-6
Auto Theft	34	38	45	7
Arson	3	4	3	-1
NYCRPD	674	624	645	21

TABLE III PART I – CRIMES

A formula is available to numerically chart or indicate a municipality's crime rate in finite terms. The rate is determined by dividing 100,000 by a municipality's population; times the Part I reported crimes. The overall regional jurisdiction experienced an annual decrease (16.58%) in the crime rate. Municipal crime rates appear for review on Table IV.

MUNICIPAL CRIME RATE						
MUNICIPALITY	POPULATION	FORMULA	2020 CRIME RATE		INC/DEC	
Conewago Twp	8,497	100,000/8497*70	70	823.82	-256.54	
Dover Borough	1,988	100,000/1988*18	18	905.43	-500.90	
Dover Twp	21,894	100,000/21894*127	127	580.07	-26.75	
Franklin Twp	4,884	100,000/4884*31	31	634.73	328.86	
Heidelberg Twp	3,045	100,000/3045*16	16	525.45	525.45	
Jackson Twp	8,346	100,000/8346*37	37	443.33	-357.46	
Manchester Twp	18,648	100,000/18648*226	226	1,211.93	-38.54	
Manheim Twp	3,498	100,000/3498*6	6	171.53	171.53	
North Codorus Twp	9,074	100,000/9074*44	44	484.90	484.90	
North York Boro	2,027	100,000/2027*56	56	2,762.70	599.47	
Paradise Twp	4,116	100,000/4116*14	14	340.14	-160.61	
NYCRPD	86,017	100,000/86017*645	645	749.85	-149.04	

TABLE IVMUNICIPAL CRIME RATE

Less Serious Crime

The 3,157 reported crimes classified as Part II offenses under the FBI Uniform Crime Report System <u>are less serious crimes</u>. Part II Crimes increased (454 cases) or 16.58% in 2020. Again, this is due to the expansion of the jurisdiction and not indicative of higher criminality. Our overall Department clearance rate for these crimes was **84.04%** compared to 86.35% in 2019. Our grand total clearance rate for both Part I and Part II crime was **77.54%** compared to 78.78% last year. A three-year review of these crimes appears on Table V.

CRIME CLASSIFICATION	REPORTED CASES			2019/2020
	2018	2019	2020	Inc/Dec
Simple Assault	519	521	577	56
Forgery	14	16	16	0
Fraud	175	175	262	87
Embezzlement	0	0	0	0
Rec. Stolen Property	7	11	11	0
Vandalism	220	210	276	66
Poss. of Weapons	24	24	29	5
Prostitution	2	1	2	1
Sex Offenses	131	117	139	22
Drug Laws	297	307	427	120
Gambling	0	0	0	0
Family Offenses	98	100	71	-29
DUI*	277	210	220	10
Liquor Laws	17	19	22	3
Public Drunkenness	90	71	80	9
Disorderly Conduct	399	413	379	-34
Others**	456	508	646	138
NYCRPD	2,726	2,703	3,157	454

TABLE V PART II CRIMES

Service Calls

As mentioned earlier, national averages indicate that approximately 80% of all calls received by police will be "service" in nature. We found ours to be 86.58% this year. Municipalities as shown on Table VI generated these 30,730 calls.

MUNICIPALITY	TOTAL CA	ALLS		SERVICE CALLS		% of TOTAL		
	2018	2019	2020	2018	2019	2020	2019	2020
Conewago Twp	3130	3233	2699	2795	2670	2370	82.59%	87.81%
Dover Borough	1177	1157	827	1013	1015	704	87.73%	85.13%
Dover Twp	8240	7795	7861	7356	6887	6919	88.81%	88.02%
Franklin Twp	1290	1264	1178	1180	1133	1046	89.64%	88.79%
Heidelberg Twp			926			818		88.34%
Jackson Twp	3101	3347	2891	2785	2958	2559	88.38%	88.52%
Manchester Twp	9036	9213	8453	7930	7980	7144	86.62%	84.51%
Manheim Twp			691			626		90.59%
North Codorus Twp			2315			2033		87.82%
North York Boro	1795	2378	1894	1460	2009	1513	84.48%	79.88%
Paradise Twp	1243	1255	995	1093	1095	875	87.25%	87.94%
NYCRPD	29012	29642	30730	25612	25747	26607	86.98%	86.58%

TABLE VIMUNICIPAL CALLS FOR SERVICE

Vehicle Accidents

Accident investigations are also classified within the concept of a service call. This year we experienced a decrease in the accidents we investigated. The 1,715 accidents reflected a decrease of 102 crashes or 5.61% compared to 2019. Injury accidents investigated were 236, which decreased by 15 from 2019. In addition, we investigated 6 fatal accidents (6 deaths) reflecting one more crash and one less fatality.

We continue to seek ways to reduce accidents and save lives using various methods. The enforcement of traffic offenses continues to be of high priority. We hope that our uniformed presence during traffic enforcement will have some deterrent effect on not only the violator, but also the motoring public. We continue to offer educational programs to the public in defensive driving and addressing community concerns with traffic issues. We remain vigilant in reporting dangerous road conditions to both our municipalities and PennDot. Our goal is to continue all of these efforts in an attempt to make our highways safer.

FIELD SERVICES DIVISION Criminal Investigation Section

The primary responsibility for follow-up investigations of serious crime is vested in the Criminal Investigation Section of the Field Services Division. This section is staffed by the Special Operations Lieutenant who supervises a Sergeant and four full-time investigators and an officer assigned to the Drug Task Force.

The Special Operations Lieutenant is responsible for the review of all criminal reports, supervision at all major crime scenes, staff review of all major criminal cases, liaison with other agencies regarding effective information exchange and coordination of investigative efforts. The Special Operations Lieutenant also serves as the Commander of the Officer David Tome Substation.

Other duties of the Criminal Investigation Section include:

- o Assist the Patrol Division with fatal accident and death investigations
- Serves as the system manager of the Department's automated evidence management system—this includes tracking, retention, storage, and transportation of evidence for laboratory testing
- Participating in crime prevention and reduction programs, which includes working specialized details in areas where criminal activities are prevalent
- Surveillance and specialized electronic applications
- Perform Voice Stress Analysis examinations
- Investigation and reporting of complex and time-intensive investigations, which require follow-up function and dedication of time-based assets
- Liaison and analysis of information between Federal, State, and other local law enforcement agencies

In 2020, 687 incidents were investigated by the Criminal Investigations Divisions (CID) as compared to 689 in 2019. The Criminal Investigation Division closed 588 or 85.59% of the 687 incidents investigated.

The forensic analysis of computer related items continued this year for our agency and other partnering police departments. In 2020, there were 202 pieces of equipment (15 computers, 15 tablets and 172 cell phones) analyzed for our agency. The time spent processing cell phones and other types of media amounted to 412 hours.

In 2020, there were 101 interviews conducted at the Children's Advocacy Center (CAC) compared to 140 conducted at the CAC in 2019. The CAC is a neutral location used to interview children who are victims of sexual and physical abuse. With the changes to Title 23, Section 6311, which deals with the mandatory reporting of suspected child abuse, we continue to experience the need for many CAC interviews.

One member of the Criminal Investigation Division was assigned to the York County Drug Task Force in 2020. The drug task force is a county-wide specialty unit that consists of officers from multiple departments focusing their efforts on drug investigations and arrests. The assigned Detective effected 32 felony arrests, 77 misdemeanor arrests, submitted 693 reports, and wrote 253 supplemental reports. Due to the ongoing impact of heroin-related issues in our communities, this assignment is necessary and has the ability to impact crime from many different perspectives.

Community Police Unit

The "Community Police Unit" presented a total of 32 civic programs in 2020, reaching out to over 4,500 people. Our community interactions were hampered in 2020 by pandemic related restrictions and cancellations. These programs ranged from personal safety issues to drug awareness. There were 14 child car seat checks completed by our certified car seat technicians.

In late 2012, the Department began participating in the Drug Enforcement Administration's (DEA) National Drug Take-Back Program. This program offers the public a convenient way to dispose of unused and expired prescription medication.

The York County Solid Waste Authority contacted the Department and purchased a permanent drug take back box for our lobbies. The drug box is accessible to the public during business hours. During 2020, we collected more than 760 pounds of prescription medication for destruction.

In addition, the Unit has also been involved with community concerns and activities with everything from problems with traffic flow and speeding motorists to the coordinating of benefit runs, parades, and block watch events. The Community Police Officer (CPO) instructed one class in "Defensive Driving" involving 20 participants, age 16 and older.

"Officer Dorothy" was utilized in 2 programs at the schools and at local civic events with more than 70 people attending. A new 'Officer Dorothy" was obtained in 2020. We look forward to her attending events in 2021.



The Northern York County Regional Police Department held its nineth National Night Out Event on Tuesday August 4, 2020 at the Union Fire and Hose Company in Dover Borough.

The premise behind National Night Out is to forge partnerships between law enforcement and members of the community to aid in crime prevention and create a safer community for families. The evening was a complete success!

Over 1,200 members of our community attended National Night Out. The evening included a free community cookout with displays/demonstrations from local emergency responders, businesses, and social agencies. The event was made possible by donations from local businesses and corporate sponsorship and several of our municipalities.



Explorer Post 1445

In 2019, the Northern York County Regional Police Department established the only active Explorer Post in York County. The Explorers program is designed for adolescents who are between the ages of 14 and 20 years of age. The program gives the explorers basic instruction in various phases of law enforcement. The Post is known as "NYCRPD Post 1445".

Through donations from community businesses the program was able to purchase uniforms and equipment for the Explorers. Also, the Department sold "We support our Police" yard signs and the money raised went to fund the Explorer Program.

The Explorer Academy and some meetings were cancelled in 2020 due to the Covid-19 Pandemic.

The Explorers learned close order drill, firearms safety, shooting instruction, First Aid and CPR, Stop the Bleed, Traffic Stop Procedures, Felony and Non-Felony Arrest Actions and numerous other police procedures.

The Explorer Post also had other Law Enforcement Agencies attend the meetings as guest speakers, Pennsylvania Game Commission, and the York County Quick Response Team.

The post members continue to meet biweekly at the Northern York County Regional Police Range Building. The biweekly meetings are staffed by officers from the Northern York County Regional Police and a female officer from Penn Township Police Department who volunteer their time to the program. At the meetings, the Explorer's continue to learn police policy and procedure and hands on application of the subject matter. Recruitment is now open for 2021 Explorer Candidates.

The 2020 Members of NYCRPD Explorers Post 1445:

Jacob Baker – Dover Area SD Adam Bollinger – HACC Braden Brandt – HACC Penelope Brosius – Northern SD Aleah Buer – Red Lion SD Malachi Buer – York Co. School of Tech Sophia Campbell – Northeastern SD Gabriel Cavanaugh – Spring Grove SD Samual Fisher – Red Land SD Josiah Garcia – Dover Area SD Madison Messinger – Bermudian Springs SD Nathaniel Stefanowicz – Dover Area SD Genevive Sowers – York Co School of Tech Cameron Taylor – Dover Area SD Ryan Warner – Northern York SD Austin Wilbur – Red Lion SD Caitlyn Wood – Dallastown SD

Post Advisors

Sergeant Christopher Irwin Corporal William Nailor Officer Matthew Chetaitis Officer Kevin Mengel Officer Mark Allen Officer Andrew Shaffer Officer Adrienne Marcionette - Penn Township Police





NYCRPD Police Explorer Post 1445 sold "We Support Our Police" signs as a fundraiser in 2020. Over \$15,000 was raised to support the program. We look forward to repeating this fundraiser in 2021.

The NYCRPD would like to thank the following sponsors of NYCRPD Post 1445:

- Ascom Electric
- Industrial Service and Installation
- Beshore and Kohler Ford
- C & D Bar and Grill
- Emig Funeral Home
- Martins Potato Chips
- Weis Markets
- Amy's Custom Cakes

- Platt's Motors
- Harbold's Trailer Sales
- Jim and Nena's Dover
- Mission BBQ
- McDonalds Dover
- Trop Gun Shop
- McDonald's Uniform
- Keystone Trailer Sales

School Resource Officers (SRO)

Spring Grove Area School District.

Since 2008, the NYCRPD has been providing a School Resource Officer (SRO) to the Spring Grove Area School District and in October 2018, an additional SRO was added. The SROs, based at the high school, and middle school work 1,560 hours annually. This program has been well received and has generated many positive student/officer relationships. The SROs coordinate all security issues for school-related events.

During 2020, 426 incidents were handled. This is 232 less than 2019. Of the 426 incidents, 165 were at the high school, 101 were at the middle school, 24 were at the intermediate school, 32 were at the elementary schools, and 104 of the incidents related to security at school events.

The SRO's instructed 86 classes at Spring Grove Schools during the calendar year 2020. Through these instructional activities, the SRO's had the opportunity to interact with nearly 2,500 students or 65% of the total enrollment of 3,846. A breakdown of the SRO's instructional activities by grade level is as follows:

- High School: 40 instructional activities, 1,500 students
- Middle/Intermediate Schools: 35 instructional activities, 1,200 students
- Elementary Schools: 6 instructional activities, 500 students
- Administration, Teachers and Transportation: 5 instructional activities, 650 people

Dover Area School District:

In February 2014, the Northern York County Regional Police Department began providing a School Resource Officer (SRO) to the Dover Area School District and in August 2019, a second SRO was added.

During 2020, 523 incidents were handled. This is 12 more than in 2019. Of the 523 incidents, 132 were at the high school, 197 were at the intermediate school, 94 were at the elementary school, and 100 of the incidents related to security at school events.

The SRO's instructed 29 classes during the calendar year 2020. Through these instructional activities, the SRO's had the opportunity to interact with over 1,590 students or 45.52% of the total enrollment of 3,493. A breakdown of the SRO's instructional activities by grade level is as follows:

- High School: 10 instructional activities, 530 students
- Intermediate Schools: 9 instructional activities, 630 students
- Elementary Schools: 10 instructional activities, 430 students

Lincoln Intermediate Unit #12:

In April 2019, the Northern York County Regional Police Department began providing a School Resource Officer (SRO) to the York Learning Center operated by the Lincoln Intermediate Unit #12. During 2020, the SRO handled 331 incidents at the school. This is 137 less than in 2019.

SUPPORT SERVICES DIVISION

Records Section

The primary responsibility for gathering, compiling, and disseminating information lies with the Records Section. A Sergeant (who supervises the civilians) and three civilian employees staff this section. The role of the Records Section is to ensure and coordinate the rapid and orderly flow of information between the various components of the police department. One of the many integral functions is to provide data entry into the automated information system. The members also provide other varied services, including the greeting of all visitors to departmental headquarters and processing all insurance or other outside requests for information. The staff assigned to Records processed over one million records in 2020.

On June 29, 2020, the Department began using CSI Infoshare as our Records Management Software. Infoshare is more customizable platform than our legacy system and allows us to integrate information from the 911 Center and the Commonwealth Law Enforcement Assistance Network (CLEAN). Infoshare has proven itself to be a user friendly, efficient way of documenting our police activities.

The information from the automated database continues to be vital in many tasks essential to department effectiveness and efficiency. These tasks include identification of crime patterns and trends, providing information to assist in the scheduling and distribution of manpower, and the cohesive exchange of information with other agencies for the solution of crime.

Court Disposition Report

During 2020, 1,937 defendants exercised their constitutional option to a hearing at the District Court level. This is a 1.03% increase from 2019. Of the 1,937 hearings, 1,538 or 79.40% were found guilty in summary (traffic and non-traffic) cases. At the York County Court of Common Pleas, 71 defendants appeared which is a decrease of 23.94% from 2019. Of the 71 cases, 59 or 83.10% were convicted. The 71 cases represented felony and misdemeanor charges as well as Summary Appeals and Indirect Criminal Contempt of Court cases.

Of all court cases during 2020, 96.00% were held while the officer was on duty. Patrol officers had court appearances on duty 98.52% of the time and criminal investigators were on duty 100% of the time.

Court Liaison Officer

The CLO was the Department's primary representative for traffic-related cases at all our Magisterial District Offices. In total, the CLO appeared at 816 traffic hearings or 42.12% of all summary hearings and had an 81.74% conviction rate.

Pennsylvania's Right to Know Law (Act 3 of 2008)

The "Right to Know" law requires an "Open Records Compliance Officer" (ORCO), which currently is the Supervisor of Support Services.

Throughout the year, there are many requests for documents by the public and other entities. These requests are handled by the ORCO. The process to respond to the requests is as follows:

- Department receives written request for document
- Document is researched and located
- Document is reviewed to determine what information can be released
- Redact all information that must be excluded
- Provide a written response to the requestor
- Maintain a written log of all requests and actions taken

In 2020, we processed 166 "Right to Know" requests compared to 122 in 2019. Also, 230 courtordered records were expunded during the year.

TRAINING REPORT

The Department continues in its efforts to provide as much training as possible. Our philosophy being that mandated training is a minimum standard, not a maximum. The Department provides its members, both sworn and non-sworn, the opportunity to receive as much training as scheduling and budget permit. In addition to the annual training mandated by MPOETC, the Department affords both sworn and non-sworn staff the opportunity to attend a variety of trainings in many functional areas, all geared toward better accomplishing the Department's mission. Although the Covid-19 Pandemic caused most training opportunities to be postponed or cancelled, we were still able to offer 2,821 hours of training during 2020.

Some of the notable training accomplishments for 2020 were:

- Two (2) Officers began participating in the Community Anti-terrorism Program Training hosted by the Department of Homeland Security.
- Five (5) Supervisors were trained to be instructors in the BolaWrap hand-held remote restraining device.

In addition to formal training, the Department continued its internal training program during 2020. This program is conducted through a documents management system known as PowerDMS. The training program involves consistent and continual training on the Department's policies and procedures. Each officer is required to review a presented policy or topic each week. After the officer reviews the policy or topic, he/she must achieve a perfect score on an administered exam before receiving credit for the policy review. Since late 2016 this program presented over 130 training topics to each sworn officer.

The Department continues to host various training events. By hosting the events at our facility, we can save on travel and lodging expenses while receiving complimentary tuition for our officers as the host agency. Unfortunately, during 2020 the Covid-19 Pandemic also hindered our ability to host training events, however the goal is to continue hosting various training opportunities in 2021. Since 2011 the Department has received \$42,992.00 in tuition or fees in exchange for hosting various training events.

The following training was attended by NYCRPD staff during 2020:

ARIDE (Advanced Roadside Impairment) Bola-Wrap Train the Trainer Citizen Response to Active Shooter CLEAN Certification Crime Scene Processing and Investigative Techniques ENRADD Certification Field Training Officer (FTO) First Aid/CPR Training Hazardous Materials Awareness Less Lethal Munitions Training MCSAP Certification MDC Certification MDC Certification Mechanics of Arrest Medical Marijuana Workshop MPOETC In-Service Training Monadnock Baton Training NCIC Certification Police Officer Case Preparation & Trial Testimony Principles of Building Construction Non-Combustibles QUAD (Response to Active Shooter) Right-to-Know Law RITE (Racial Intelligence Training and Engagement) Safety Committee Operation Standardized Field Sobriety Testing UCR Training VASCAR Certification V-SPEC

TOTAL: 2821 hours

FLEET REPORT

FLEET DEPLOYMENT

During 2020 the Department deployed thirty-five vehicles and seven trailers during its operations. The vehicles and trailers are organized into three distinct functional areas:

Patrol vehicles Administrative vehicles Special-service vehicles and trailers.



2020 F-150 Patrol Unit - Photo Courtesy of Commissioner David Brown



2020 Ford Police Interceptor Utility

The fleet deployment is as follows:

Patrol Vehicles	Administrative Vehicles	Special Service Vehicles
101 2018 Ford PI Utility	99 2020 Ford Explorer	SR1 2016 Ford PI Utility
102 2019 Ford PI Utility	100 2018 Ford PI Utility	SR2 2014 Ford PI Sedan
104 2017 Ford PI Sedan	103 2017 Ford Taurus	SR3 2016 Ford PI Sedan
106 2019 Ford PI Utility	105 2007 Ford 500	SR4 2016 Ford PI Utility
107 2019 Ford PI Utility	109 2015 Ford Fusion	SR5 2015 Ford PI Sedan
108 2020 Ford PI Utility	110 2008 Ford Taurus	113 2004 Ford F-550
111 2018 Ford PI Utility	112 2017 Ford PI Sedan	2009 Trafcon Sign Trailer
114 2020 Ford PI Utility	120 2006 Jeep Liberty	2009 Trafcon Sign Trailer
115 2020 Ford PI Utility	122 2011 Ford Taurus	2020 Trafcon Speed Trailer
116 2020 Ford PI Utility	123 2008 Ford Explorer	2020 Trafcon Speed Trailer
117 2018 Ford PI Sedan	125 2008 Chevy Impala	2000 Kubota Tractor
118 2018 Ford PI Utility	126 2008 Chevy Impala	2004 Carry-On Trailer
119 2018 Ford PI Sedan	127 2017 Dodge Charger	1999 Carmate Trailer
121 2020 Ford F-150	128 2006 Ford Explorer	2001 SMART Speed Trailer
124 2017 Ford PI Utility		2001 SMART Speed Trailer

MILEAGE AND FUEL CONSUMPTION

During the delivery of police services in 2020, the fleet traveled a total of 802,334 miles and consumed 60,762 gallons of fuel. The average fuel economy was 13.20 mpg.

2020 Miles Traveled.					
Patrol Vehicles	Administrative Vehicles	Special Service Vehicles			
659,514	129,099	13,721			
_					

RETIRED VEHICLES

The five (5) vehicles sold at auction brought an average of \$5,760.00 return on the initial investment. The vehicles average miles were 123,397 miles and had an average service life of 7.4 years. The amount the vehicle sold for and its description is as follows:

Retired Vehicles					
Vehicle	Mileage	Sales Price			
2013 Ford Explorer	151,237	\$5,300.00			
2017 Ford Taurus	159,563	\$4,600.00			
2015 Ford Taurus	144,643	\$4,700.00			
2000 Chevrolet 3500 Truck	12,005	\$10,000.00			
2013 Ford Taurus	149,286	\$4,200.00			

VEHICLE DAMAGE

AT-FAULT ACCIDENTS

During 2020 the Department experienced a total of nine (9) accidents in which the officer was culpable. The monetary loss due to these accidents was \$31,114.64. This represents a 44.9 % increase in monetary loss due to culpable accidents compared to 2019 and an 87.69 % increase compared to 2018. Each of the responsible officers received disciplinary action for their negligence. Though nine at-fault accidents are by no means acceptable, our overall safety record was outstanding given that the officers traveled 73,279 miles for every at-fault accident. Considering that the officer's drive in every conceivable type of weather, often in an emergency response mode, the number of accidents remains extremely low.

PRISONER DAMAGE

Occasionally, suspects who are in custody and secured within a patrol vehicle, intentionally inflict damage to the vehicle. Most often these result from suspects kicking the interior door panels or windows. During 2020, we again experienced no prisoner damage. The officers did an exceptional job at securing and controlling prisoners while in Department vehicles.

SOCIAL MEDIA

WEBSITE

https://nycrpd.org

In early 2010, we recognized the need to improve upon our Department website. Our goal was to create a user-friendly site that could be used by the community, media, law enforcement, and others as a means to provide accurate and timely information.

The website provides easily accessible ways to contact the Department. Visitors can provide information to specific units such as traffic, criminal, and community policing. Department forms commonly requested by the public are printable from the website.

In January 2016, we introduced the "Daily Police Call Log" to better inform the community on the types of calls we handle on a daily basis. In 2020, we published the "Daily Police Call Logs" for every day of the year.

In 2020, www.nycrpd.org averaged 1,900 visitors a day, totaling 700,000 visitors for the year. There were 387 posts made to the website in 2020. Since the new website was launched on April 23, 2010, nearly 3 million visitors have used our site.

TWITTER

@nycrpd

In May 2013, we began a Twitter account to give us a presence in social media. The twitter account @nycrpd is used to send out timely information on active incidents, road closures and road conditions.

This form of social media has allowed us to send messages out to a broader range of our constituents. During 2020, 409 tweets were sent out to our 3,386 followers. These tweets were viewed over 384,400 times.

FACEBOOK

In July 2014, we launched a Facebook Page to broaden our social media exposure. During 2020, we posted 517 posts and now have 13,034 "followers."

CONCLUSION

In 2020, we handled 30,730 calls, 1,088 more than 2019 for a 3.54% increase. A breakdown of our overall jurisdiction and individual municipal activity appears on Table VII.

MUNICIPALITY				
	2019	2020	19/20	Calls
Conewago Township	3,233	2,699	-19.79%	8.78%
Dover Borough	1,157	827	-39.90%	2.69%
Dover Township	7,795	7,861	0.84%	25.58%
Franklin Township	1,264	1,178	-7.30%	3.83%
Heidelberg Township		926	100.00%	3.01%
Jackson Township	3,347	2,891	-15.77%	9.41%
Manchester Township	9,213	8,453	-8.99%	27.51%
Manheim Township		691	100.00%	2.25%
North Codorus Township		2,315	100.00%	7.53%
North York Borough	2,378	1,894	-25.55%	6.16%
Paradise Township	1,255	995	-26.13%	3.24%
NYCRPD	29,642	30,730	3.54%	100.00%

TABLE VIICALLS FOR POLICE SERVICE

When we consider the workload and the demands placed upon our staff, credit must continue to be directed to our individual members. Without question, the personnel associated with the Northern York County Regional Police Department are exceptional! As the studies have indicated, they do more work with less manpower, at less cost, when compared to others. It is through their efforts that the Department continues to provide quality service and at the same time, receive recognition that, to date has been a model for other organizations.

In order to continue to be able to do this, it should be realized that continued support and direction from the Board of Commissioners is imperative. On behalf of all the members--sworn and civilian alike--we are proud to have had the opportunity to serve our communities throughout 2020!

Respectfully submitted,

DAVID L. LASH Chief of Police

dmw